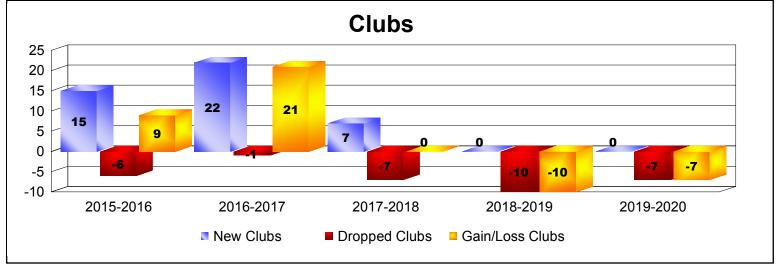
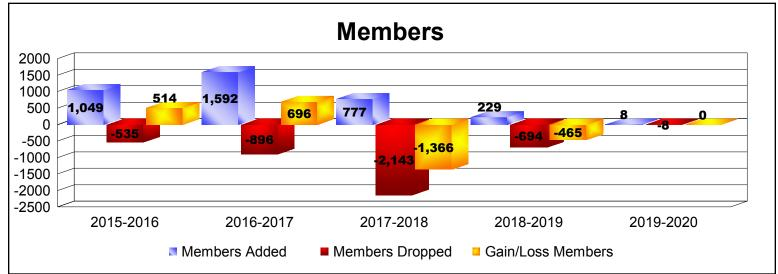
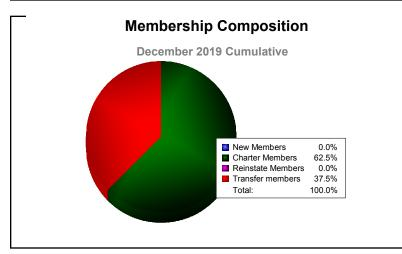
District 387

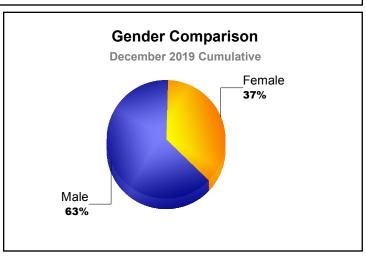
As of December 2019 Cumulative

Year	New Clubs	Dropped Clubs	Gain/ Loss Clubs	New Members	Charter Members	Reinstate Members	Transfer Members	Total Member Added	Total Members Dropped	Gain/ Loss Members
2015-2016	15	-6	9	496	518	16	19	1049	-535	514
2016-2017	22	-1	21	724	742	91	35	1592	-896	696
2017-2018	7	-7	0	309	326	118	24	777	-2143	-1366
2018-2019	0	-10	-10	114	61	36	18	229	-694	-465
2019-2020	0	-7	-7	0	5	0	3	8	-8	0
Average	9	-6	3	329	330	52	20	731	-855	-124









MBR0065 Page 1 of 1 1/6/2020 4:34:06AM